Mating Behaviour and Egg Laying Pattern of the Areca Nut White Grub, *Leucopholis lepidophora* (Coleoptera: Scarabaeidae)

Shettykoppa K. ADARSHA^{1*} Chicknayakanahalli M. KALLESHWARASWAMY²

Boleru K. SHIVANNA³

Department of Agricultural Entomology, College of Agriculture, University of Agricultural and Horticultural Sciences (UAHS), Shivamogga-577 204, Karnataka, INDIA

e-mails: ¹adarsha.801@gmail.com, ²kalleshwara@gmail.com, ³bkshivanna@gmail.com ORCID IDs: ¹0000-0003-0361-0384, ²0000-0002-1752-0841, ³0000-0001-6522-3852 *Corresponding author

ABSTRACT

The mating behaviour and egg laying pattern of the areca nut white grub, *Leucopholis lepidophora*, were studied in the Shivamogga district's Hosanagara taluk. Females were active between 18:40 and 19:20 hrs, when light intensity dropped to 83.62 lux. The most males approached the virgin female at 18:50 hrs (15.94 lux) and the session ended at 19:20 hrs (0.26 lux). The typical mating behaviour of *L. lepidophora* was investigated. Female beetles began abdominal expansion and contraction, which could indicate that semiochemical secretion has begun. Males then approached, calling out to females. Male raised all of its legs, turned its body ventrally, and became suspended by the genitalia after inserting genitalia into the female abdomen. Copulation lasted an average of 74.60±6.61 minutes. The adult female's pre-oviposition period, oviposition period, and postoviposition period were 9.56± 2.04 days, 3.72± 2.35 days, and 5.24± 4.67 days, respectively. Female longevity ranged from 11 to 28 days, with an average of 18.52± 4.91 days. The incubation period was 9.56± 2.04 days, with varying fecundity and clutch intervals ranging from 24-48 hours. Experiment on egg laying pattern revealed that females waited an average of 9.56± 2.04 days before oviposition began, after which they began to lay varying numbers of eggs at an average clutch interval of approximately 24-48 hours.

Keywords: Lux, semiochemical, Copulation, fecundity, virgin females.

Adarsha, S. K., Kalleshwaraswamy, C. M., & Shivanna, B. K. (2023). Mating behaviour and egg laying pattern of the areca nut white grub, *Leucopholis lepidophora* (Coleoptera: Scarabaeidae, *Journal of the Entomological Research Society*, 25(2), 241-251.

INTRODUCTION

White grubs are the severe arecanut pest in India. Many species of white grubs are notorious pests of many cultivated crops in India. The arecanut root grubs belong to the Melolonthinae subfamily, and the genus Leucopholis Dejean, (Coleoptera: Scarabaeidae: Melolonthinae) is an important pest species feeding on roots of areca nut in malnad and coastal belts of Karnataka (Adarsha, 2014; Kalleshwaraswamy, Adarsha, Naveena, & Sharanabasappa, 2015). The genus Leucopholis were successfully identified by male genital structures such as aedeagus and endophallus differed significantly between three species namely L. lepidophora Blanchard, L. burmeisteri Brenske and L. coneophora Burmeister. They were successfully identified by employing COXI gene (Mahadeva Swamya, Asokan, Kalleshwaraswamya, & Adarsha, 2019). Grubs of these Leucopholis beetles cause damage to the roots by feeding resulting in symptoms like vellowing of leaves, stem tapering, and nut fall ultimately leading reduced vigour, yield loss and death of palm (Kumar, 1999). Affected palms loose anchorage due to loss of roots and topple down when disturbed (Nair & Daniel, 1982). Six to eight grubs are enough to kill palms (Prakash, Kumar, & Ravikumar, 2011). Severe damage and yield loss noticed in paddy field converted areca nut gardens because of sandy loam soil (Adarsha, 2014). Kalleshwaraswamy, et al, 2015 reported that there was 27.86-36.97 per cent damage by L. lepidophora with a yield reduction of 39.79-41.60 per cent in different districts of hilly regions of Karnataka. L. burmeisteri, found to be restricted to the coastal area and reported to cause 28.80 per cent damage with a yield reduction of 39.79-41.16 per cent.

The early instar larvae generally feed on the humus for survival (Veeresh, 1977) which may not call for closer association with the host plants. Later instars are near to the root zone and feed on the roots of the areca nut (Veeresh, 1977; Kumar, 1999; Adarsha, 2014). Several integrated management strategies have been adopted to tackle the menace of different species of areca white grubs (Veeresh, Vijayendra, Reddy, & Rajanna, 1982; Kumar, 1999). This includes larval collection by digging soil, soil application of biocontrol agents and insecticides, flooding with insecticidal use and adult collection during their emergence (Veeresh et al, 1982; Kumar, Prakash, Belavadi, & Chandrashekara, 2011; Prabhu, Rakesha, & Balikai, 2011; Adarsha, Kalleshwaraswamy, Pavithra, & Sharanabasappa, 2015b; Adarsha, Shivanna, & Kalleshwaraswamy, 2017; Kalleshwaraswamy, Adarsha, Naveena, & Kumar, 2017; Adarsha, Pavithra, Kalleshwaraswamy, & Kavita Hegde, 2018). Generally, control of soil-dwelling pests of areca nut through insecticide application not exposed to direct contact of insects with the chemicals and other soil properties may hinder the effectiveness of the chemicals (Arakaki et al., 2004b). Chemical applications to soil may create an adverse effect on soil arthropods, earthworms and other natural enemies as well (Adarsha, Kalleshwaraswamy, & Pavithra, 2015a) and also contaminate the groundwater (Fukaya et al, 2009). Hence, there is a need to develop eco-friendly and environmentally safe management practices.

Mating Behaviour and Egg Laying Pattern of the Areca Nut White Grub

Adults of *L. lepidophora* emerge from June to October from the ground to mate in the evening (Kumar, 1999; Chanakeshava, 2006; Adarsha, 2014; Kalleshwaraswamy, Adarsha, Naveena, & Sharanabasappa, 2016). The previous studies have indicated that a female beetle secretes sex pheromone to which the male beetles are attracted. Once emerged, the males are attracted to the pheromone and hover around the female. By this, an innovative idea of a female baited trap was designed to attract and collection of male beetles. Synthetic sex pheromones have the potential for monitoring and control but also the advances knowledge of *L. lepidophora* mating behaviour, and egg laying pattern is required. Hence, this study is planned to find out information on the mating behaviour of areca nut white grub beetles.

MATERIALS AND METHODS

Experimental site

The study conducted in white grub infested areca nut garden at Gulukoppa (Hosanagara taluk, Shivamogga district; 13°52′ N; 75°12′ E, 692 msl). Twenty-year-old gardens with a white grub incidence of about 50 per cent selected for the experiment.

Calling time and male attraction by virgin females

Virgin females placed in a bucket trap with a small plastic box. These traps were individually tied on the stems of areca nut at 5 feet height and 10 m distance. The virgin females were set at 18:30 hours. This experiment repeated for five times in different days to get more accuracy. Calling posture and attraction of male beetles were recorded at every 10 minutes interval. All males that approached the females were caught in the bucket trap, every 10 min count of the males were taken. Light intensity was measured at 5 feet above the ground for every 10 min from 18:30 to 19:30 hrs. Light intensity measured using a digital lux meter (B. S. K. Technologies, EquinoxTM Model number: EQ-1301).

Mating behaviour and copulation duration

Field observations made during the emergence period immediately after dusk, i.e., between 18:30 to 21:00 hrs by visually searching throughout the arecanut garden. Mating behaviour and copulation duration of 15 newly emerged *L. lepidophora* were observed in areca nut garden at different time intervals. From 18:30 to 21:00, every 15 min intervals pairs in mating were visually surveyed with a head torch. The time of start and ending of copulation were recorded.

Egg laying pattern of the field-collected mated female of L. lepidophora

A laboratory experiment was conducted by using field mated beetles. Freshly mated females were collected from the field and then transferred to the laboratory for further studies. Field collected mating pairs were placed individually in plastic containers (17cm ht. X 13 cm dia.) for egg laying. These plastic containers were filled with moist sandy loam soil which was previously taken from the white grub infested

field. The adults collected were maintained until the females die. Pre-oviposition, Oviposition, post-oviposition fecundity and longevity of female beetle were recorded. Observations were taken daily and clutch sizes, inter-clutch interval and eggs per clutch were recorded.

RESULT

Calling and male attraction by virgin females

Virgin females activity started at around 18:40 hrs when light intensity fell to 83.62 lux (Table 1). This considered as a calling period of adult female beetles. Calling behaviour of virgin female beetles increased at 18:50 hrs and light intensity was 15.94 lux, but it was ceased at 19:20 hrs (0.26 lux). Males are started to approach calling virgin females at 18:40 hrs (83.62 lux). The highest number of males was approached to virgin female at 18:50 hrs (15.94 lux) and terminated at19:20 hrs (0.26 lux).

Table 1. Calling females and male attraction by virgin females of *L. lepidophora* in the arecanut ecosystem in Gulukoppa, Hosanagara.

	Number of males attracted by virgin female*	Calling female (%)*	Light intensity (Lux)
Time of day (hrs)	Mean±SD	Mean±SD	Mean±SD
18:30-18:40	0.00	0.00	222.40±90.25
18:40-18:50	10.40±4.77	41.33±19.67	83.62±41.63
18:50-19:00	45.80±23.89	52.00±7.30	15.94±5.18
19:00-19:10	12.40±3.65	53.33±12.47	2.96±0.85
19:10-19:20	3.20±2.59	17.33±13.82	0.54±0.18
19:20-19:30	0.00	0.00	0.26±0.21
*N=75			

Mating behaviour of adult L. lepidophora

The sequential mating behaviour of adult *L. lepidophora* represented in figure 2. Before mating, males were emerged from the soil after dusk at 18:30 hrs onwards. Males made a repeated zigzag flight search for mates, by making buzzing sound throughout the garden at the height of approximately 15 to 20 feet. Copulating pairs (N=15) were observed with the aid of a head torch, in the areca nut field. At the same time, females emerged from the soil and flew for a short distance and settled on the host plants and took calling posture. Female beetles commenced abdominal expansion and contraction which may be an indication of starting secretion of semiochemicals. Subsequently, males were observed to fly toward calling females. The males were found to alight near the females with buzzing sounds. All females were observed to be receptive, and no case of mate refusal was observed (N = 15). The precopulatory phase began when the male approached the female. The male then moved closer to the female and immediately mounted. Female retracted her elongated abdomen to stop calling when male beetle mounted her. The male moves around the female and mounts her by climbing on to her abdomen. Male completely moved on her and held the thorax region with forelegs. Next, the male moved in a posterior direction as the abdomen bent ventrally and the aedeagus was extruded and lifted the female

Mating Behaviour and Egg Laying Pattern of the Areca Nut White Grub

abdomen by its hind legs. In the copulatory phase, the male inserted its genitalia into the female abdomen. When the genitalia had successfully joined, the male raised all of its legs, turned its body ventrally and became suspended by the genitalia. The copulatory phase ended with the withdrawal of the aedeagus from the genital chamber of the female. In the postcopulatory phase, the male dismounted immediately after genital retraction. Soon after copulation, males returned to the soil by dropping, while females stayed for a few minutes on the surface and flew to the soil for oviposition. Most unmated males also returned to the soil shortly after the active flight period at dusk. The copulation of fifteen beetles was observed between 18:47 hours to 19:05 hrs. The first termination of copulation occurred at 19:55 hrs and the last at 20:29 hrs. Copulatory phase was larger than the precopulatory 2.73±1.58 min on average (mean±SD; range 1-6, N = 15) and postcopulatory phase 1.67±0.90 min on average (mean±SD; range 1-3, N = 15) (Table 2).

Parameters	Minutes		
Falameters	Mean±SD#	Range	
Pre copulation	2.73±1.58	1 -6	
Copulation	74.60±6.61	64-85	
Post copulation	1.67±0.90	1-3	
#N=15			

Table 2. Mating duration of female beetles in the field during-2016.

Egg laying pattern of field-collected mated females of L. lepidophora

In a pooled analysis of 2015 and 2016, the longevity of female ranged from 11-28 days with an average of 18.52 ± 4.91 days. The pre-oviposition period, Oviposition period and postoviposition period of an adult female with an average of 9.56 ± 2.04 days (Mean±SD, range 4-13 days), 3.72 ± 2.35 days (Mean±SD, range 1-11 days) and 5.24 ± 4.67 days (Mean±SD, range 1-13 days), respectively (Table 3).

	2015*		2016**		Pooled#	
Parameter	Range	Mean±SD	Range	Mean±SD	Range	Mean±SD
Pre-oviposition period (Days)	4-11	9.31±2.02	8-13	9.83±2.12	4-13	9.56±2.04
Oviposition period (Days)	1-11	3.92±2.72	1-7	3.50±1.98	1-11	3.72±2.35
Post-oviposition period (Days)	1-13	7.31±4.80	1-13	3.00±3.44	1-13	5.24±4.67
Fecundity (Eggs/female)	1-32	15.69±10.12	4-31	19±8.23	1-32	17.04±9.37
Adult longevity (Days)	11-28	20.54±5.13	11-24	16.33±3.73	11-28	18.52±4.91
*N=13; **N=12; #N=25						

Clutch size in relation to the clutch number

Data from egg laying pattern on a number of eggs in first, second, third, fourth and fifth clutches produced by females are summarized in Table 4. Mean number of eggs per clutches decreased from first through second, third fourth to the fifth (Mean±SD: first clutch, 8.36±6.18; range 1-20, Second clutch, 5.52±3.20, range 1-13, Third clutch 5.47±3.27, range 1-14, fourth clutch 2.29±1.80, range 1 to 6 and fifth clutch 3.20±1.60, range 1-6).

Clutches	Mean number of eggs/ clutches			
	Mean±SD	Range		
1	8.36±6.18	1 -20		
2	5.52±3.20	1 - 13		
3	5.47±3.27	1-14		
4	2.29±1.80	1 - 6		
5	3.20±2.17	1-6		
*N=25				

Table 4. Clutch size and mean number of eggs laid by female beetle L. lepidophora in laboratory condition.

Inter- clutch interval in relation to the clutch number

The number of days between successive clutches changed over time (Mean±SD). Time to between first and second clutch with an average of 41.05 ± 27.66 hrs (N=21), between second and third clutch with an average of 37.09 ± 43.41 hrs (N=11), between third to fourth clutch with an average of 37.71 ± 18.88 hrs (N=7) and between fourth to fifth clutch with an average of 32 ± 18.88 hrs (N=3) (Table 5).

Table 5. Inter clutch interval in relation to a clutch number of adult female beetle *L. lepidophora* in laboratory condition.

Clutches	Inter clutch interval (Hours)	
	Mean±SD	
1-2*	41.05±27.66	
2-3**	37.09±43.41	
3-4#	37.71±18.88	
4-5## 32±18.88		
*N=21, **N=11, #N=7, ##N=3		

DISCUSSION

Females are more active at around 18:40-19:20 hrs, where light intensity fell to 83.62 lux (Fig. 1). Present findings are in confirmation with Arakaki et al, (2004b) where *Dasylepida ishigakiensis* females were observed to emerging from the soil at 18:30-19:00 hrs and light intensity was less than 300 lux. Peak emergence of adult beetles occurred between 19:00 and 20:00 hrs. The emergence of *L. lepidophora* began at ~16:30 when illuminance fell below 65.5 ± 12.5 lx and extended till 2100 (2.5±0.5 lx) (Kalleshwaraswamy et al, 2016). Further studies needed to confirm the relationship between the emergence of adult beetles and light intensity.

In this study, emerged females of *L. lepidophora* showed an abdominal expansion and contraction, indicating a typical sequence of calling behaviour to males and secrete sex pheromone. Similar behaviour was observed in *D. ishigakiensis* (Arakaki et al, 2004b) and *Lepidiota mansueta* (Bhattacharyya et al, 2015). Female *Exomala orientalis* (Waterhouse), also exhibited leg raising and stroking, which may aid in the dissemination of the pheromone (Facundo, Linn, Villani, & Roelofs, 1999). Precopulatory, copulatory and postcopulatory mating behaviour of *L. lepidophora* was closely matched with the *Dasylepida ishigakiensis* (Arakaki et al, 2004b; Fukaya et al, 2009; Harano et al, 2010; Tokuda et al, 2010) and *Lepidiota mansueta* (Bhattacharyya et al, 2015). Male and female of *Liogenys fusca* emerged between 19:00 and 23:30 h

Mating Behaviour and Egg Laying Pattern of the Areca Nut White Grub

and copulation occurred between 19:30 and 21:00 hr, and characterized by a typical behavioural sequence (Rodrigues, Moron, Gomes, & Bento, 2016), Whereas, soon after the emergence, both sexes leading to rapid mounting and successful mating on host plants, Copulation lasted for about 75 min. This duration was longer than those for other scarab species: 20 min in the green chafer. Anomala albopilosa sakishimana (Arakaki et al, 2004a) and the oriental beetle, Exomala orientalis (Waterhouse) (Facundo et al, 1999). It was less than those of scarab beetles like Dasylepida ishigakiensis (2 hours) (Arakaki et al, 2004b) and 85 min in the Phyllophaga cuyabana (Moser) (Oliveira & Garcia, 2003), Lepidiota mansueta (Bhattacharyya et al, 2015) and 15 min and 8 min in case of Chinese rose beetle Adoretus sinicus Burmeister (Hession, Arita, Furutani, & Fukada, 1994) and Liogenvs fusca (Rodrigues et al. 2016). respectively. The male and female beetles of L. lepidophora exhibited protandrous type (males emerging before females) of emergence pattern during the emergence period (Kalleshwaraswamy et al. 2016), Soon after the emergence of female, the large number of males were approached and leads to rapid mounting and mating on nearby plants or soil surface. This study indicated males and females of L. lepidophora emerged from soil specifically for mating. Hence, pheromone may be useful for management of areca nut white grub. This will be an aid to develop synthetic sex pheromone for mating disruption and mass trapping of male beetles.

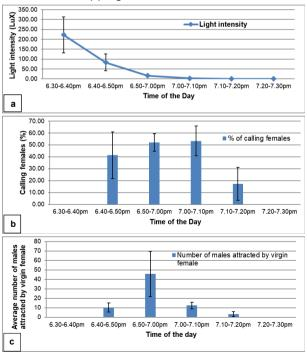


Figure 1. Calling female and male attraction by virgin females of *L. lepidophora* in the areca nut ecosystem in Gulukoppa, Hosanagara, a) light intensity, b) percentage of calling female (N=75), c) number of males attracted by virgin females.

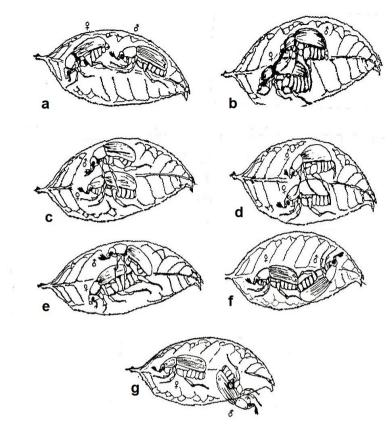


Figure 2. Mating behaviour represented in sequence of *L. lepidophora.* a) male approaches female, b) male mounts the female, c) male moves anteriorly on her and holds the thorax region with forelegs, d) male moved in a posterior direction as the abdomen bent ventrally and the aedeagus was extruded,e) male probes the end of the female's abdomen with his everted aedeagus, f) copulation-male turned its body ventrally and became suspended by the genitalia, g) dismounting and separation.

Experiment on egg laying pattern indicated that female waited on an average 9.56±2.04 days before starting of oviposition, after which time they began to lay the varying number of eggs at an average clutch interval of approximately 24-48 hours. Females of Japanese beetle *Popillia japonica* did not initiate oviposition until several days after emergence, and the number of eggs laid remained relatively constant over time (Timmerman, Switzer, & Kruse, 2000). Female areca nut white grub *L. lepidophora* lay on an average 17.04±9.37 eggs per female (range 1-32) over the one-month adult lifespan. Female laid eggs in multiple clutches after mating with one male. In our study, single mating is enough to fertilize all the eggs. The eggs laid by the female decreased in successive clutches (Fig. 3) may reflect either a cost of present reproduction on future fecundity (Bell & Kofoupanou, 1985), a reduction in overall performance and fecundity with increasing age of female (Park, Gustafsson, & Moreno, 1992). Fecundity of longhorn beetle *Cerambyx welensii* was decreasing

over time and showed a fluctuating synovigenic pattern (Torres-Vila, Mendiola-Diaz, Conejo-Rodriguez, & Sanchez-Gonzalez, 2016). Many protandrous species lay only one clutch of eggs (Wiklund & Forsberg, 1991) and those species that lay more clutches usually only have two to three clutches with the majority of eggs being laid in the first clutch (Milne, 1960). Decisions on clutch size are amenable to the programming approach because after each oviposition the reproductive state of the female has changed and hence if eggs or reserves are limiting, the optimal size of the next clutch may also have changed (Mangel, 1987). Several internal factors are responsible for clutch size in female beetles like rates of egg maturation, number of mature eggs, number of immature eggs, a capacity of oviducts, energy reserve and also the fitness of females (Wilson, 1989; Griffiths, 1990). Clutch size increases the reproductive success of the female. The present studies were helpful in the planning of integrated pest management strategies.

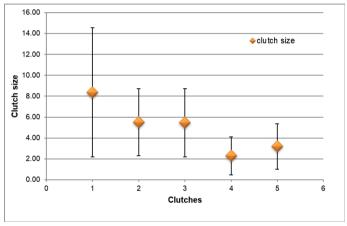


Figure 3. Number of eggs in the different clutches as an egg laying pattern.

REFERENCES

- Adarsha, S.K. (2014). Spatial distribution, adult emergence pattern and field evaluation of insecticides against arecanut white grubs, *Leucopholis lepidophora* (Blanchard) (Coleoptera: Scarabaeidae). *M.Sc. (Agri.) Thesis*, University of Agricultural and Horticultural Sciences, Shimoga (India).
- Adarsha, S.K., Kalleshwaraswamy, C.M., & Pavithra, H.B. (2015a). Effect of insecticides on soil arthropods and earth worms in areca nut ecosystem. *International Journal of. Agriculture Science*, 7(4), 482-486
- Adarsha, S.K., Kalleshwaraswamy, C.M., Pavithra, H.B., & Sharanabasappa, S.D. (2015b). Field evaluation of selected insecticides against areca nut white grub, *Leucopholis lepidophora* (Blanchard) (Coleoptera: Scarabaeidae). *Pest Management in Horticulture Ecosystem*, 21(1), 60-64.
- Adarsha, S.K., Shivanna, B.K., & Kalleshwara Swamy, C.M. (2017). Effect of flooding and insecticide spray on arecanut white grubs, *Leucopholis lepidophora* Blanchard and *Leucopholis burmeisteri* Brenske (Coleoptera: Scarabaeidae) in arecanut. *Pest Management in Horticulture Ecosystem*, 23 (2), 142-146.
- Adarsha, S.K., Pavithra, H.B., Kalleshwaraswamy, C.M., & Hegde, KR. (2018). Soil moisture vs vertical movement of late instar white grubs, *Leucopholis lepidophora* Blanchard infesting arecanut. *Indian Journal of Entomology*, 80(3), 782-788

- Arakaki, N., Kishita, M., Nagayama, A., Fukaya, M., Yasui, H., Akino, T., Hirai, Y., & Wakamura, S. (2004a). Precopulatory mate guarding by the male green chafer, *Anomala albopilosa sakishimana* Nomura (Coleoptera: Scarabaeidae). *Applied Entomology and Zoology*, 39(3), 455-462.
- Arakaki, N., Sadoyama, Y., Kishita, M., Nagayama, A., Oyafuso, A., Ishimine, M., Ota, M., Akino, T., Fukaya, M., Hirai, Y., Yamamura, K., & Wakamura, S. (2004b). Mating behavior of the scarab beetle Dasylepida ishigakiensis (Coleoptera: Scarabaeidae). Applied Entomology and Zoology, 39(4), 669-674.
- Bell, G. & Koufopanou, V. (1985). The cost of reproduction. In: *Dawkins R (ed) Oxford surveys of evolutionary biology*. Oxford University Press, Oxford, pp 83-131.
- Bhattacharyya, B., Pujari, D., Bhuyan, U., Handique, G., Baruah, A., Dutta, S.K., & Tanaka, S. (2015). Seasonal life cycle and biology of *Lepidiota mansueta* (Coleoptera: Scarabaeidae): a serious root-feeding pest in India. *Applied Entomology and Zoology*, 50(4), 435-442.
- Channakeshava, A., (2006), Bio-ecology and management of arecanut root grubs with special reference to *Leucopholis lepidophora* Blanch. *M.Sc. (Agri.) Thesis*, University of Agricultural Sciences, Bangalore (India).
- Facundo, H.T., Linn, C.E., Villani, M.G., & Roelofs, W.L. (1999). Emergence, mating, and postmating behaviors of the oriental beetle (Coleoptera: Scarabaeidae). *Journal of Insect Behaviour*, 12,175-192.
- Fukaya, M., Yasui, H., Akino, T., Yasuda, T., Tanaka, S., Wakamura, S., Maeda, T., Hirai, Y., Yasuda, K., Nagayama, A., & Arakaki, N. (2009). Environmental and pheromonal control of precopulatotory behavior for synchronized mating in the white grub beetle, *Dasylepida ishigakiensis* (Coleoptera: Scarabaeidae). *Applied Entomology and Zoology*, 44, 223-229.
- Griffiths, N.T. (1990). Clutch size in insects. Ph.D thesis, University of London, UK.
- Harano, K., Tanaka, S., Yasui, H., Wakamura, S., Nagayama, A., Hokama, H., & Arakaki, N., (2010). Multiple mating, prolonged copulation and male substance in a scarab beetle *Dasylepida ishigakiensis* (Coleoptera: Scarabaeidae). *International Journal of Tropical Insect Science*, 30,119-126.
- Hession, R.O., Arita, L.H., Furutani, S.C., & Fukada, M. (1994). Field observations on the mating behavior of the Chinese Rose Beetle, *Adoretus sinicus* Burmeister (Coleoptera: Scarabaeidae) in Hawaii. *Journal for Hawaiian and Pacific agriculture*, 5,37-42.
- Kalleshwaraswamy, C.M., Adarsha, S.K., Naveena, N.L., & Sharanabasappa, S.D. (2015). Incidence of arecanut white grubs (*Leucopholis* spp.) in hilly and coastal regions of Karnataka, India. *Current Biotica*, 8(4), 423-424.
- Kalleshwaraswamy, C.M., Adarsha, S.K., Naveena, N.L., & Sharanabasappa, S.D. (2016). Adult emergence pattern and utilization of females as attractants for trapping males of white grubs, *Leucopholis lepidophora* (Coleoptera: Scarabaeidae), infesting arecanut in India. *Journal of Asia-Pacific Entomology*, 19, 15-22.
- Kalleshwaraswamy, C.M., Adarsha, S.K., Naveena, N.L., & Kumar, B.B. (2017). Adult emergence pattern of *Leucopholis burmeisteri* Brenske (Coleoptera: Scarabaeidae) infesting Arecanut in coastal Karnataka. *Ecology Environment and Conservation*, 23(3), 1631-1635.
- Kumar, A.R.V. (1999). Bio-ecology and management of arecanut white grubs. *Leucopholis* spp. (Coleoptera: Scarabaeidae) in Karnataka. *Ph.D. thesis*, UAS, Bangalore, p. 230.
- Kumar, A.R.V., Prakash, K.V., Belavadi, V.V., & Chandrashekara, K. (2011). Management options for the white grubs (Coleoptera: Scarabaeidae): The Influence of biological and ecological features. In: Ambrose, DP. (eds) *Insect Pest Management, A Current Scenario*, Entomology Research Unit, St. Xavier's College, Palayamkottai, India, pp. 529-540.
- Mahadeva Swamya, H.M., Asokan, R., Kalleshwaraswamya, C.M., & Adarsha, S.K. (2019). Arecanut white grubs *Leucopholis* species (Melolonthinae: Scarabaeidae: Coleoptera) morphological, molecular identification and phylogenetic analysis *Journal of Asia-Pacific Entomology*, 22, 880-888.
- Mangel, M. (1987). Oviposition site selection and clutch size in insects. *Journal of Mathematical Biology*, 25, 1-22.

- Milne, A. (1960). Biology and ecology of the garden chafer, *Phyllopertha horticola* (L.). VII. The flight season: male and female behaviour, and concluding discussion. *Bulletin of Entomology Research*, 51, 353-378.
- Nair, C.P.R. & Daniel, M. (1982). Pests of arecanut In: K.V.A. Bavappa, M. K. Nair and T. Premkumar. Ed. *The Arecanut Palm (Areca catechu* Linn.) CPCRI, Kasargod (India). pp: 162-184.
- Oliveira, L.J. & Garcia, M.A. (2003). Flight, feeding and reproductive behavior of *Phyllophaga cuyabana* (Moser) (Coleoptera: Melolonthidae) adults. *Pesquisa Agropecuária Brasileira*, 38(2),179-186.
- Park, T., Gustafsson, L., & Moreno, J. (1992). Terminal investment and a sexual conflict in the collared flycatcher (*Ficedula albicollis*). *The American Naturalist*, 140, 868-882.
- Prabhu, S.T., Rakesha, H.S., & Balikai, R.A. (2011). Field evaluation of fungal pathogens and plant extracts against areca nut root grub. *Leucopholis lepidophora* Blanchard. *Pest Management in Horticulture Ecosystem*, 17(2), 75-79.
- Prakash, K.V., Kumar, A.R.V., & Ravikumar, B. (2011). Pest management practices of arecanut farmers against *Leucopholis* spp. (Coleoptera: Scarabaeidae) in Karnataka. In: Ambrose, DP. (eds) *Insect Pest Management, A Current Scenario*, Entomology Research Unit. St. Xavier's college, Palayamkottai, India. Pp.558-563.
- Rodrigues, S.R., Moron, M.A., Gomes, E.S., & Bento, J.M.S., (2016). Morphology of immature stages and mating behavior in *Liogenys fusca* (Blanchard) (Coleoptera: Melolonthidae: Melolonthinae). *Revista Brasileira de Entomologia*, 60, 284-289.
- Timmerman, S.J.V., Switzer, P.V., & Kruse, K.C. (2000). Emergence and reproductive patterns in the Japanese beetle, *Popillia japonica* (Coleoptera: Scarabaeidae). *Journal of Kansas Entomological Society*, 74(1), 17-27.
- Tokuda, M., Tanaka, S., Maeno, K., Harano, K., Wakamura, S., Yasui, H., Arakaki, N., Akino, T., & Fukaya, M. (2010). A two-step mechanism controls the timing of behavior leading to emergence from soil in adult males of the scarab beetle *Dasylepida ishigakiensis*. *Physiological Entomology*, 35, 231-239.
- Torres-Villa, L.M., Mendiola-Diaz, F.J., Conejo-Rodriguez, Y., & Sanchez-Gonzalez, A. (2016). Reproductive traits and number of matings in males and females of *Cerambyx welensii* (Coleoptera: Cerambycidae) an emergent pest of oaks. *Bulletin of Entomology Research*, 106(3), 292-303.
- Veeresh, G.K., Vijayendra, M., Reddy, N.V.M., & Rajanna, C. (1982). Bio-ecology and management of areca nut white grubs (*Leucopholis* spp) (Coleoptera; Scarabaeidae: Melolonthinae). *Journal of Soil Biology Ecology* 2, 78-86.
- Wilson, K. (1989). Evolution of oviposition behaviour in the bruchid *Callosohruchus muculatus*. Ph.D. thesis, University of Sheffield, U.K.
- Wiklund, C. & Forsberg. J. (1991). Sexual dimorphism in relation to female polygamy and protandry in butterflies: a comparative study of Swedish Pieridae and Satyridae. *Oikos*, 60, 373-381.